Regular Meeting Agenda Item 8.B.2 January 18, 2022 Action Item

Recommendation to Approve Purchase of Building Signs

Recommendation:

Staff recommends the purchase of 30 building signs from Summit West Signs for the amount of \$157,202.32 including taxes. The amount included in the FY22 budget is \$150,000. Additional costs of \$7,202.32 will be covered by contingency.

Summary:

The 2020 updated Master Facilities Plan accepted by the District Governing Board (DGB) includes a recommendation for wayfinding signs to "establish a clear wayfinding and pedestrian/vehicular circulation". The design of the signs was prepared by SPS+.

To meet the competitive procurement requirement the college used the Mohave Education Services Cooperative, Inc., contract # 18Q-SUMM-0221. The signs will be picked up and installed by the Facilities department.

The Marketing and Facilities departments worked collaboratively to identify the locations where signs were needed. In FY21 two signs were purchased for \$11,090.14 to assess the quality of the signs and installation process. The two 6 feet single-sided signs were place at Whiteriver and St Johns. The overall response to the new signs is positive. The college would like to purchase the remaining 30 signs.

- 23 signs 6 feet single sided at Show Low (8), Holbrook (6), Winslow (6), and Snowflake (3)
- 6 signs 8 feet single sided at Show Low (3), Holbrook (1), and Winslow (2)
- 1 sign 8 feet double sided at Show Low (1)



PROPOSAL

211387-01

11/30/2021



Date: Expires: Drawing Numbers:

Project:	Northland Pion NPC Shipping Ave. Holbrook ,	& Receiving 102	Client: N. 1st	Northland Pioneer College 1001 W Deuce of Clubs Show Low, AZ 85901
Contact:	Ann E. Hess	928-532-6157	ann.hess@npc.edu	

We are pleased to offer this proposal for the following services at the above location.

Project Description:	Item Total:
PRICING PER MOHAVE CONTRACT #18Q-SUMM-0221	\$157,202.32

A. Manufacture and package for customer pick-up, the following, per customer approved drawing:

- 1. Twenty-three (23) Custom 6' single-sided standalone wayfinding sign.
- 2. Six (6) Custom 8' single-sided standalone wayfinding sign.
- 3. One (1) Custom 8' double-sided standalone wayfinding sign.

**NOTE:

The customer will be picking up all signs listed above at our facility. No delivery needed.

Subtotal: \$157,202.32

Total: \$157,202.32

Notes: All prices are subject to applicable sales tax. Prices are based on available information given at the time and are subject to change. **Exclusions:** Sign permits, structural engineering, traffic control equipment and permit acquisition fees are not included in the above quotations and if required shall be invoiced on a time and material basis. Electrical services to the proposed sign(s), unless specifically quoted above, is assumed to be existing or provided by others. **Warranty:** 12 months against defective materials and 12 month unconditional guarantee on parts and labor. **Terms:** UNLESS OTHERWISE NOTED ABOVE: 50% non-refundable advanced deposit with balance due upon completion of project. Interest of 1.5% per month with an \$18 minimum service charge may be charged on all accounts not paid in full within 30 days of invoice date. Quotes are valid for 60 days. Buyer is required to provide all necessary electrical circuits of suitable capacity and approved type to within 5 feet of sign location. If electric is not available at the time of installation, Buyer may be billed for additional service calls for final hook-up of sign. All signs are property of Summit West Signs (SWS) until paid in full, installed or not. Ownership of signage will not pass to the Buyer until all terms of contract have been met. In the event of default of any terms of this contract, Buyer authorizes Summit West Signs or its agents to enter property to remove and reposses signage. Buyer agrees to pay all costs and reasonable legal fees if the delinquent account is placed with an attorney or collection agency. Installations scheduled are pending accommodating weather conditions. Installations include 1 trip to the job site. Additional charges may apply for multiple site visits and unforeseen circumstances such as hard ground among others. SWS is not responsible for damage done to irrigation, utility or cable lines. Deposits are not refundable unless specifically agreed to in writing. Customer agrees to monthly progress billing on p

Salesperson: Amber Elliott Buyer's Acceptance	Title	Date	
Seller's Acceptance	Title	Date	
	Page 1 of 1		

MOHAVE DETAIL SPREADSHEET

Per Contract # 18Q-SUMM-0221

Pricing as of 2/21/19	ESTIMATOR	BN
-----------------------	-----------	----

DATE: <u>11/30/21</u> SALES REP AE

PROJECT NAME: 211387 NPC MONUMENT SIGNS


PRODUCT OR SERVICE	ТАВ	CELL	ΟΤΥ	UNIT PRICE	QTY % DISCOUNT	QTY DISCOUNT CELL	QTY DISCOUNT TOTAL	UNIT \$ MINUS QTY DISCOUNT	MOHAVE DISCOUNT CELL	MOHAVE % DISCOUNT	MOHAVE DISCOUNT TOTAL	UNIT TOTAL MINUS DISCOUNTS	TOTAL
6' OA MONUMENT DISPLAY S/F	170	0222	Q		Diocociti	0000	\$0.00	\$0.00		Diocoolii	\$0.00	\$0.00	\$0.00
MONUMENT SIGNS (Single face building)	CABINETS	D59	23	\$6,519.00	10%	A70	\$651.90	\$5,867.10	J9	16%	\$938.74	\$4,928.36	\$113,352.28
LESS 5% FOR S/F SIGNS	CABINETS	H70	23	-\$325.95	0%	N/A	\$0.00	-\$325.95	NA	0%	\$0.00	-\$325.95	\$ (7,496.85)
							\$0.00	\$0.00			\$0.00	\$0.00	\$0.00
<u>8' OA MONUMENT DISPLAY S/F</u>							\$0.00	\$0.00			\$0.00	\$0.00	\$0.00
MONUMENT SIGNS (Single face directional)	CABINETS	D60	6	\$8,997.00	5%	A70	\$449.85	\$8,547.15	J9	16%	\$1,367.54	\$7,179.61	\$43,077.66
LESS 5% FOR S/F SIGNS	CABINETS	H70	6	-\$449.85	0%	N/A	\$0.00	-\$449.85	NA	0%	\$0.00	-\$449.85	\$ (2,699.10)
							\$0.00	\$0.00			\$0.00	\$0.00	\$0.00
8' OA MONUMENT DISPLAY D/F							\$0.00	\$0.00			\$0.00	\$0.00	\$0.00
MONUMENT SIGNS (double face directional) NO 5% DISCOUNT AS THIS SIGN IS	CABINETS	D60	1	\$8,997.00	2%	A70	\$179.94	\$8,817.06	J9	16%	\$1,410.73	\$7,406.33	\$7,406.33
DOUBLE FACED*							\$0.00	\$0.00			\$0.00	\$0.00	\$0.00
LOADING SERVICE	SERVICE	E8	8	\$85.00	0%	N/A	\$0.00	\$85.00	J44	0%	\$0.00	\$85.00	\$680.00
PACKING MATERIAL	FEES	H133	1	\$500.00	0%	N/A	\$0.00	\$500.00	J41	0%	\$0.00	\$500.00	\$500.00
SENIOR DESIGNER	FEES	G8	30	\$90.00	0%	N/A	\$0.00	\$90.00	J35	28%	\$25.20	\$64.80	\$1,944.00
SENIOR MANAGEMENT	FEES	G12	8	\$75.00	0%	N/A	\$0.00	\$75.00	J36	27%	\$20.25	\$54.75	\$438.00
							\$0.00	\$0.00			\$0.00	\$0.00	\$0.00
CUSTOMER PICK UP AT SWS IS NO CHARGE*/CUSTOMER WILL INSTALL SIGNS*							\$0.00	\$0.00	N/A		\$0.00	\$0.00	\$0.00
5/6/45							\$0.00	φ 0.00	N/A		\$ 0.00	\$0.00 TOTAL	\$0.00 \$157,202.32

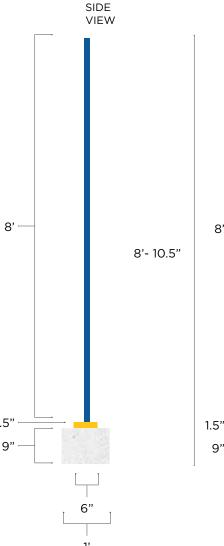
Show Low - 12CosmetologyXGoldwater 1XGoldwater 2XAspen 1XAspen 2XLearning Center 1XLearning Center 2XPonderosaXDirectional building sign 1Directional building sign 2Directional building sign 3Directional building sign 4Snowflake - 3Learning CenterXStudent CenterXPerforming Arts CenterXVizhoni Learning Center 1XNizhoni Learning Center 2XTawa CenterXSkills Center 1XSkills Center 2XDirectional building sign 2Directional building Center 2YY		X X X X X X X X X X X X X X X X X	X	Roundabout toward Cosmo Roundabout toward M8 Whipple entrance in front of Aspen Greenbelt WMC Total SCC Total	\$ 4,721 \$ 6,848 \$ 6,848 \$ 6,848 \$ 6,848 \$ 6,848 \$ 6,848 \$ 6,848 \$ 6,848 \$ 4,721 \$ 4,721 \$ 4,721 \$ 4,721 \$ 4,721
Goldwater 1XGoldwater 2XAspen 1XAspen 2XLearning Center 1XLearning Center 2XPonderosaXDirectional building sign 1Directional building sign 2Directional building sign 3Directional building sign 4Snowflake - 3Learning CenterXStudent CenterXPerforming Arts CenterXNizhoni Learning Center 1XNizhoni Learning Center 2XTawa CenterXSkills Center 1XSkills Center 2XDirectional building sign 2	X X	X X X X X X X X X X X X X X	X	Roundabout toward M8 Whipple entrance in front of Aspen Greenbelt WMC Total	\$ 4,721 \$ 4,721 \$ 4,721 \$ 4,721 \$ 4,721 \$ 4,721 \$ 4,721 \$ 4,721 \$ 4,721 \$ 6,848 \$ 6,848 \$ 6,848 \$ 6,848 \$ 7,525 \$ 65,839 \$ 4,721 \$ 4,721 \$ 4,721 \$ 4,721
Goldwater 2XAspen 1XAspen 2XLearning Center 1XLearning Center 2XPonderosaXDirectional building sign 1Image: Center 2Directional building sign 2Image: Center 3Directional building sign 3Image: Center 3Directional building sign 4Image: Center 3Snowflake - 3Learning CenterXStudent CenterXPerforming Arts CenterXHolbrook - 7Image: Center 1Tiponi Community Center 1XNizhoni Learning Center 2XTawa CenterXSkills Center 1XSkills Center 2XDirectional building sign 2Image: Center 3	X X	X X X X X X X X X X X X X	X	Roundabout toward M8 Whipple entrance in front of Aspen Greenbelt WMC Total	\$ 4,721 \$ 4,721 \$ 4,721 \$ 4,721 \$ 4,721 \$ 4,721 \$ 4,721 \$ 6,848 \$ 6,848 \$ 6,848 \$ 6,848 \$ 6,848 \$ 7,525 \$ 65,839 \$ \$ \$ \$ \$ \$ \$ \$
Aspen 1XAspen 2XLearning Center 1XLearning Center 2XPonderosaXDirectional building sign 1Directional building sign 2Directional building sign 3Directional building sign 3Directional building sign 4XSnowflake - 3XLearning CenterXStudent CenterXPerforming Arts CenterXHolbrook - 7XTiponi Community Center 1XNizhoni Learning Center 2XTawa Center 1XSkills Center 1XSkills Center 2XDirectional building sign 2X	X X	X X X X X X X X X X	X	Roundabout toward M8 Whipple entrance in front of Aspen Greenbelt WMC Total	\$ 4,721 \$ 4,721 \$ 4,721 \$ 4,721 \$ 4,721 \$ 4,721 \$ 6,848 \$ 6,848 \$ 6,848 \$ 6,848 \$ 6,848 \$ 6,848 \$ 6,848 \$ 7,525 \$65,839 \$ \$ 4,721 \$ 4,721 \$ 4,721 \$ 4,721
Aspen 2XLearning Center 1XLearning Center 2XPonderosaXDirectional building sign 1Image: Context C	X X	X X X X X X X X X X	X	Roundabout toward M8 Whipple entrance in front of Aspen Greenbelt WMC Total	\$ 4,721 \$ 4,721 \$ 4,721 \$ 4,721 \$ 6,848 \$ 6,848 \$ 6,848 \$ 6,848 \$ 7,525 \$65,839 \$ 4,721 \$ 4,721 \$ 4,721 \$ 4,721
Learning Center 1XLearning Center 2XPonderosaXDirectional building sign 1Directional building sign 2Directional building sign 3Directional building sign 3Directional building sign 4XSnowflake - 3Learning CenterXStudent CenterXPerforming Arts CenterXHolbrook - 7XTiponi Community Center 1XNizhoni Learning Center 2XTawa CenterXSkills Center 1XSkills Center 2XDirectional building sign 2X	X X	X X X X X X X X X	X	Roundabout toward M8 Whipple entrance in front of Aspen Greenbelt WMC Total	\$ 4,721 \$ 4,721 \$ 4,721 \$ 6,848 \$ 6,848 \$ 6,848 \$ 7,525 \$65,839 \$ \$ \$ \$ \$ \$ \$ \$
Learning Center 2XPonderosaXDirectional building sign 1Directional building sign 2Directional building sign 3Directional building sign 4Snowflake - 3XLearning CenterXStudent CenterXPerforming Arts CenterXNizhoni Learning Center 1XNizhoni Learning Center 2XTawa Center 1XSkills Center 1XSkills Center 2XDirectional building sign 2X	X X	X X X X X X X X	X	Roundabout toward M8 Whipple entrance in front of Aspen Greenbelt WMC Total	\$ 4,721 \$ 4,721 \$ 6,848 \$ 6,848 \$ 6,848 \$ 7,525 \$65,839 \$ 4,721 \$ 4,721 \$ 4,721
PonderosaXDirectional building sign 1Directional building sign 2Directional building sign 3Directional building sign 4Snowflake - 3Learning CenterXStudent CenterXPerforming Arts CenterXHolbrook - 7Tiponi Community Center 1XNizhoni Learning Center 2XTawa Center 1XSkills Center 1XSkills Center 2XDirectional building sign 2X	X X	X X X X X X X	X	Roundabout toward M8 Whipple entrance in front of Aspen Greenbelt WMC Total	\$ 4,721 \$ 6,848 \$ 6,848 \$ 6,848 \$ 7,525 \$65,839 \$ 4,721 \$ 4,721 \$ 4,721
Directional building sign 1Directional building sign 2Directional building sign 3Directional building sign 4Snowflake - 3Learning CenterXStudent CenterXPerforming Arts CenterXHolbrook - 7Tiponi Community Center 1XNizhoni Learning Center 2XTawa Center 1XSkills Center 1XSkills Center 2XDirectional building sign 2	X X	X X X X X X	X	Roundabout toward M8 Whipple entrance in front of Aspen Greenbelt WMC Total	\$ 6,848 \$ 6,848 \$ 6,848 \$ 7,525 \$65,839 \$ 4,721 \$ 4,721 \$ 4,721
Directional building sign 2Directional building sign 3Directional building sign 4Snowflake - 3Learning CenterXStudent CenterXPerforming Arts CenterXHolbrook - 7Tiponi Community CenterXNizhoni Learning Center 2XNizhoni Learning Center 2XSkills Center 1XSkills Center 2XDirectional building sign 2	X X	X X X X X X	X	Roundabout toward M8 Whipple entrance in front of Aspen Greenbelt WMC Total	\$ 6,848 \$ 6,848 \$ 7,525 \$65,839 \$ 4,721 \$ 4,721 \$ 4,721
Directional building sign 3Directional building sign 4Snowflake - 3Learning CenterXStudent CenterXPerforming Arts CenterXHolbrook - 7Tiponi Community CenterXNizhoni Learning Center 1XNizhoni Learning Center 2XTawa CenterXSkills Center 1XSkills Center 2XDirectional building sign 2	Х	X X X X	X	Whipple entrance in front of Aspen Greenbelt WMC Total	\$ 6,848 \$ 7,525 \$65,839 \$ 4,721 \$ 4,721 \$ 4,721
Directional building sign 4Snowflake - 3Learning CenterXStudent CenterXPerforming Arts CenterXHolbrook - 7Tiponi Community CenterXNizhoni Learning Center 1XNizhoni Learning Center 2XTawa CenterXSkills Center 1XSkills Center 2XDirectional building sign 2		X X X	X	Greenbelt WMC Total	\$ 7,525 \$65,839 \$ 4,721 \$ 4,721 \$ 4,721
Snowflake - 3Learning CenterXStudent CenterXPerforming Arts CenterXHolbrook - 7Tiponi Community CenterXNizhoni Learning Center 1XNizhoni Learning Center 2XTawa CenterXSkills Center 1XSkills Center 2XDirectional building sign 2	X	X X	X	WMC Total	\$65,839 \$4,721 \$4,721 \$4,721
Learning CenterXStudent CenterXPerforming Arts CenterXHolbrook - 7XTiponi Community CenterXNizhoni Learning Center 1XNizhoni Learning Center 2XTawa CenterXSkills Center 1XSkills Center 2XDirectional building sign 2X		X X			\$ 4,721 \$ 4,721 \$ 4,721
Learning CenterXStudent CenterXPerforming Arts CenterXHolbrook - 7XTiponi Community CenterXNizhoni Learning Center 1XNizhoni Learning Center 2XTawa CenterXSkills Center 1XSkills Center 2XDirectional building sign 2		X X		SCC Total	\$ 4,721 \$ 4,721
Student CenterXPerforming Arts CenterXHolbrook - 7Tiponi Community CenterXNizhoni Learning Center 1XNizhoni Learning Center 2XTawa CenterXSkills Center 1XSkills Center 2XDirectional building sign 2		X X		SCC Total	\$ 4,721 \$ 4,721
Performing Arts CenterXHolbrook - 7Tiponi Community CenterXNizhoni Learning Center 1XNizhoni Learning Center 2XTawa CenterXSkills Center 1XSkills Center 2XDirectional building sign 2		X		SCC Total	\$ 4,721
Holbrook - 7Tiponi Community CenterXNizhoni Learning Center 1XNizhoni Learning Center 2XTawa CenterXSkills Center 1XSkills Center 2XDirectional building sign 2		1		SCC Total	
Tiponi Community CenterXNizhoni Learning Center 1XNizhoni Learning Center 2XTawa CenterXSkills Center 1XSkills Center 2XDirectional building sign 2		x		SCC Total	\$14,163
Tiponi Community CenterXNizhoni Learning Center 1XNizhoni Learning Center 2XTawa CenterXSkills Center 1XSkills Center 2XDirectional building sign 2		X			
Nizhoni Learning Center 1XNizhoni Learning Center 2XTawa CenterXSkills Center 1XSkills Center 2XDirectional building sign 2		Х			
Nizhoni Learning Center 2XTawa CenterXSkills Center 1XSkills Center 2XDirectional building sign 2					\$ 4,721
Tawa CenterXSkills Center 1XSkills Center 2XDirectional building sign 2		Х			\$ 4,721
Skills Center 1XSkills Center 2XDirectional building sign 2		Х			\$ 4,721
Skills Center 2XDirectional building sign 2		Х			\$ 4,721
Directional building sign 2		Х			\$ 4,721
		Х			\$ 4,721
Winslow - 8	Х	Х		Navajo Blvd Entrance	\$ 6,848
Winslow - 8				PDC Total	\$35,175
Learning Center 1 X		Х			\$ 4,721
Learning Center 2 X		Х			\$ 4,721
Learning Center 3 X		Х			\$ 4,721
Blunk Health-Sciences X		Х			\$ 4,721
Student Center X		Х			\$ 4,721
Ruby Hill Building X		Х			\$ 4,721
Directional building sign 1	Х	Х		Third St. Entrance	\$ 6,848
Directional building sign 2	Х	Х		In front of parking lot by LC	\$ 6,848
				LCC Total	\$42,023
SIGN TOTALS 23	7				\$157,202
Order Total 6ft, single sided building signs 23					

Total Number of Signs	30
8ft double sided directional signs	1
8ft single sided directional signs	6
6ft, double sided building signs	0
6ft, single sided building signs	23









VEHICULAR DIRECTIONAL NOTES

LOGO ICON

Material: Painted aluminum logo icon Colors to match blue PMS 287 and yellow PMS 123 Usable space for logo icon: $1' - 6'' (w) \times 1' (h)$

CAMPUS NAME (NORTHLAND PIONEER COLLEGE)

Material: Solid, laser-cut acrylic, white letters (all caps) Usable space for campus name: $3''(w) \times 5'(h)$ Font: Gotham Bold • Vertical placement

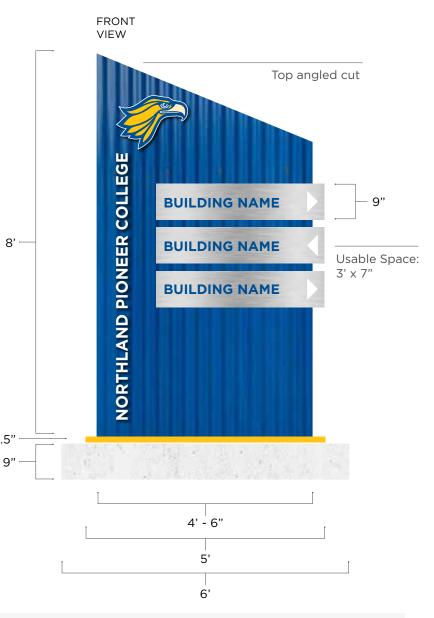
SILVER BUILDING NAME PLAQUES

Material: Brushed aluminum silver metal sign composed of reinforced polyethylene plastic in between two sheets of aluminum. To include building name printed directly on it using UV ink, four-color printing process to match blue PMS 287 (CMYK breakdown is C100, M72, Y2, K12). To include arrow printed directly on it using white UV ink. Size of each plaque: $3'-6''(w) \times 9''(h)$ Usable space for building name: 3' x 7" Font: Gotham Bold

LIGHTING

SCALE: .5" = 1'

All sizes are approximate. Final materials and exact sizes to be provided by sign fabricator. Factor in outdoor weatherproof signage materials that prevent cracking, fading and peeling, and can withstand harsh weather conditions of NPC's respective campus location(s). All foundation and mounting attachment details are to be provided by sign fabricator, with the appropriate engineering specifications as required.

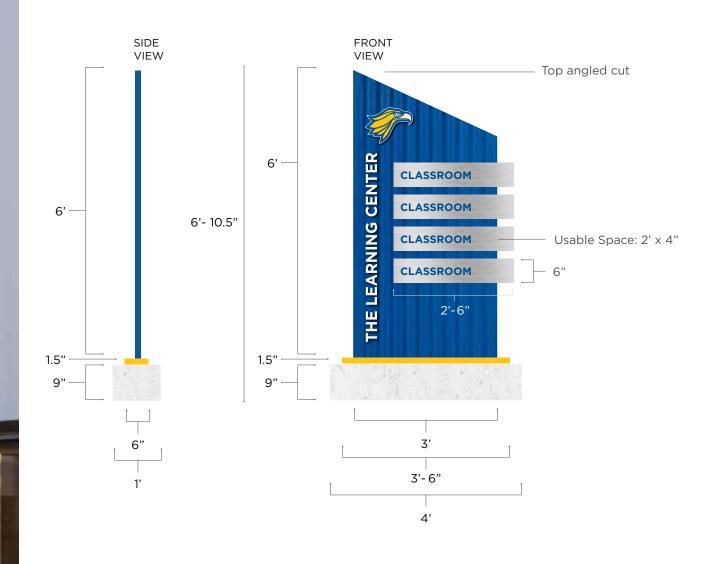


BLUE CORRUGATED METAL PANEL

Panel size $4' - 6''(w) \times 8'(h) \cdot Top$ angled cut Color to match most closely with blue PMS 287

Campus name and logo back lit with solar powered uplighting on sign





FREESTANDING BUILDING IDENTITY NOTES

LOGO ICON

Material: Painted aluminum logo icon Colors to match blue PMS 287 and yellow PMS 123 Usable space for logo icon: $1'(w) \times 9''(h)$

BUILDING NAME (The Learning Center)

Material: Solid, laser-cut acrylic, white letters (all caps) Usable space for building name: $3''(w) \times 4'(h)$ Font: Gotham Bold • Vertical placement

SILVER CLASSROOM NAME PLAQUES

Brushed aluminum silver metal sign composed of reinforced polyethylene plastic in between two sheets of aluminum with classroom name printed directly on it using UV ink, four-color printing process to match blue PMS 287 (CMYK breakdown for blue C100, M72, Y2, K12) Size of each plaque: $2' - 6''(w) \times 6''(h)$ Usable space for classroom name: $2'(w) \times 4''(h)$ Font: Gotham Bold

LIGHTING

SCALE: .5" = 1'

All sizes are approximate. Final materials and exact sizes to be provided by sign fabricator. Factor in outdoor weatherproof signage materials that prevent cracking, fading and peeling, and can withstand harsh weather conditions of NPC's respective campus location(s). All foundation and mounting attachment details are to be provided by sign fabricator, with the appropriate engineering specifications as required.

BLUE CORRUGATED METAL PANEL

Panel size $3'(w) \times 6'(h) \cdot Top$ angled cut Color to match most closely with blue PMS 287

Building name and logo back lit with solar powered uplighting on sign